Solar System Science with SOFIA/GREAT

Paul Hartogh

Max-Planck-Institut für Sonnensystemforschung

Justus-von-Liebig-Weg 3

37077 Göttingen

hartogh@mps.mpg.de

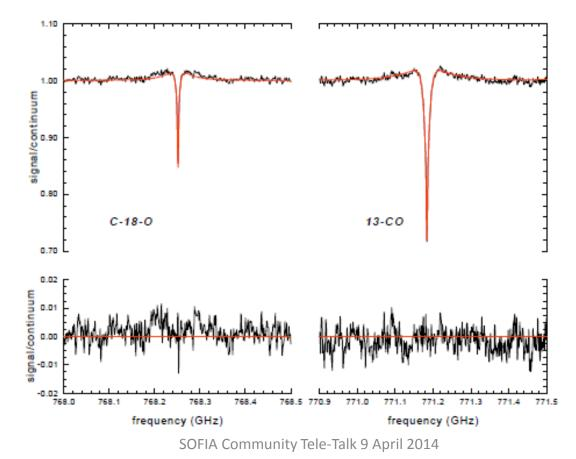
SOFIA Community Tele-Talk 9 April 2014

Outline

- Solar System Science with Herschel and APEX and proposed complementary SOFIA observations
- SOFIA unique solar system observations
- GREAT outer planets
- GREAT Venus and Mars
- GREAT comets

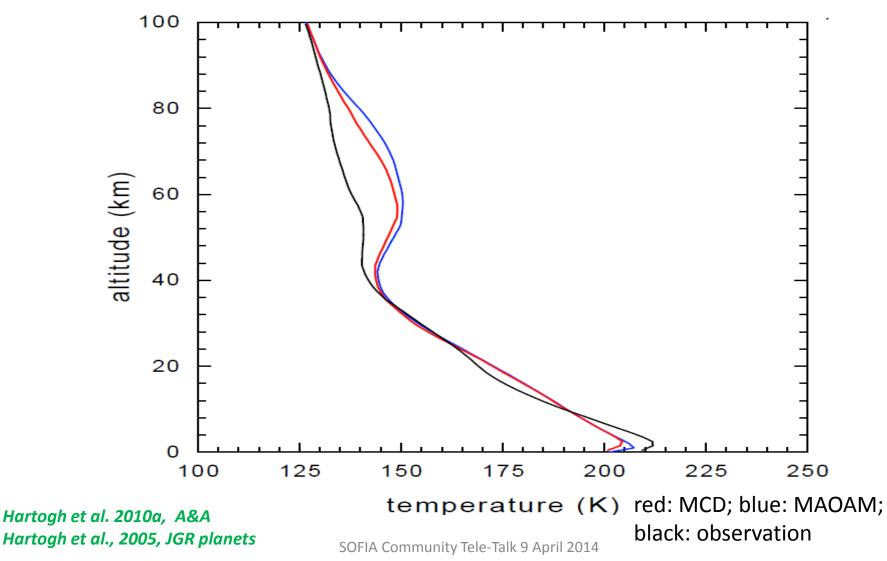
HIFI Mars CO observations

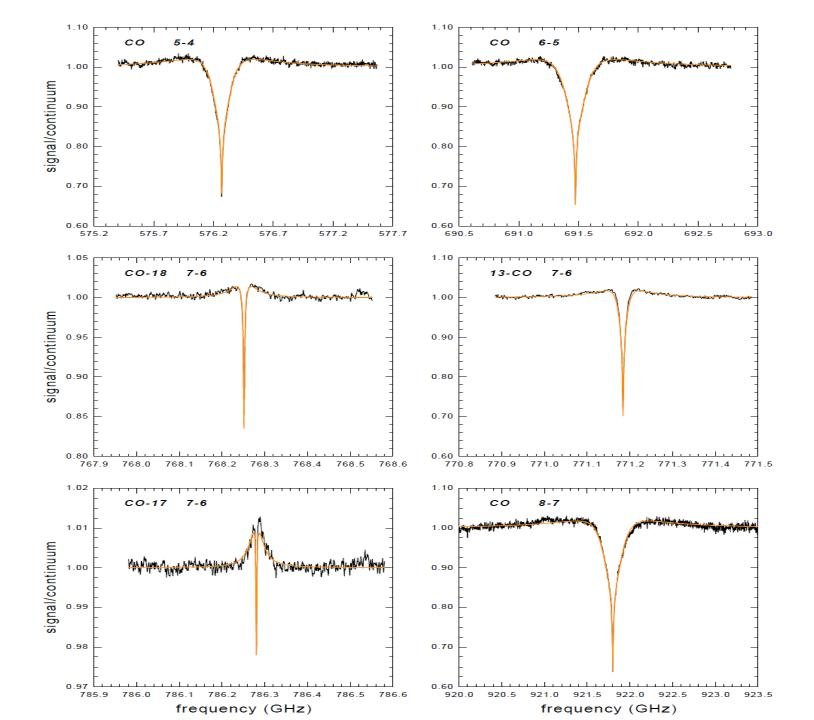
- Observations done during $Ls = 78^{\circ}$ (2010)
- Dedicated CO isotopic line observations
- Strong emission feature from morning side



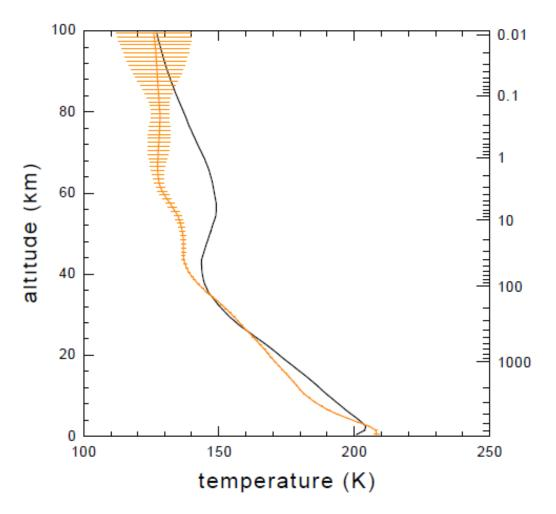


Retrieved temperature profile and 980 ppm constant with altitude CO volume mixing ratio





Temperature profile retrieved with all CO lines confirms the one derived before (deviating from models), but is more sensitive in upper atmosphere



CO with SOFIA

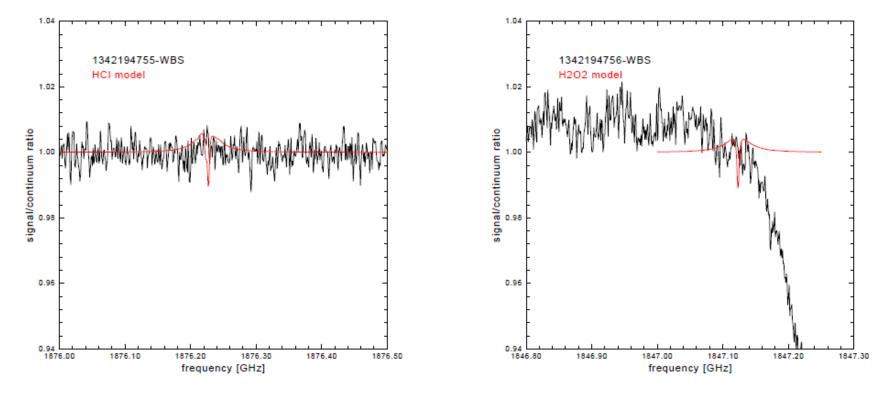
- Higher transitions generally provide more sensitivity in the upper atmosphere, i.e. temperature and CO profiles can be constrained up to the mesosphere.
- Observations during opposition provide spatial information
- Isotopic observations (13-C, 17-0, 18-O) possible, however accuracy requirements very challenging

What about HCl and H₂O₂?

- HCl volcanic gas. Detection would constrain volcanic outgassing. Potentially important also for destruction of methane (see for instance M. Mumma or C. Webster)
- H₂O₂ important constraint for hydrogen / oxygen photochemistry on Mars.
- H₂O₂ snow believed to kill all live on martian surface. Believed to be produced in eletrostatic discharge reaction during dust storms. (see Sushil Artreya's work)



HIFI upper limits on HCl and H_2O_2



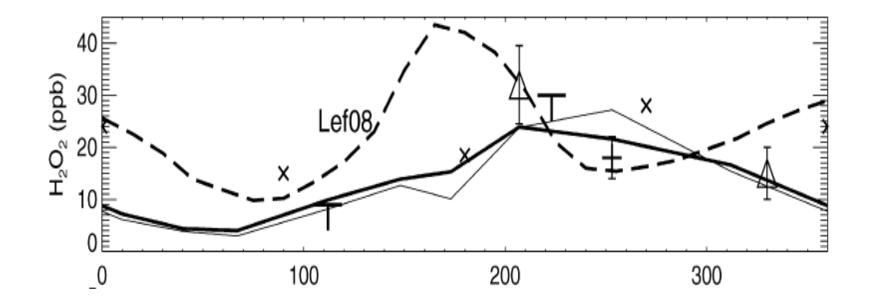
< 200 ppt

< 2 ppb

SOFIA Community Tele-Talk 9 April 2014

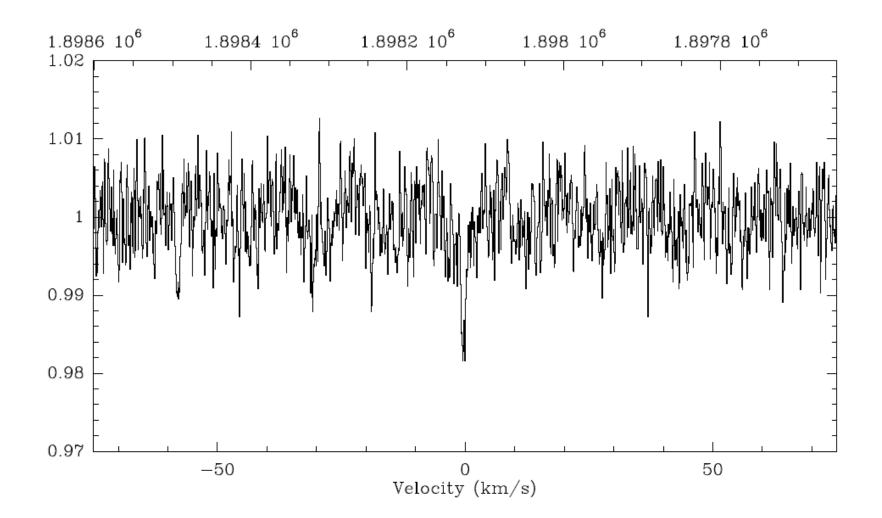
Hartogh et al. 2010b, A&A

Model abundances of H₂O₂



Krasnopolsky 2009, Icarus

Fall 2011: detection of H₂O₂! Ls=10°



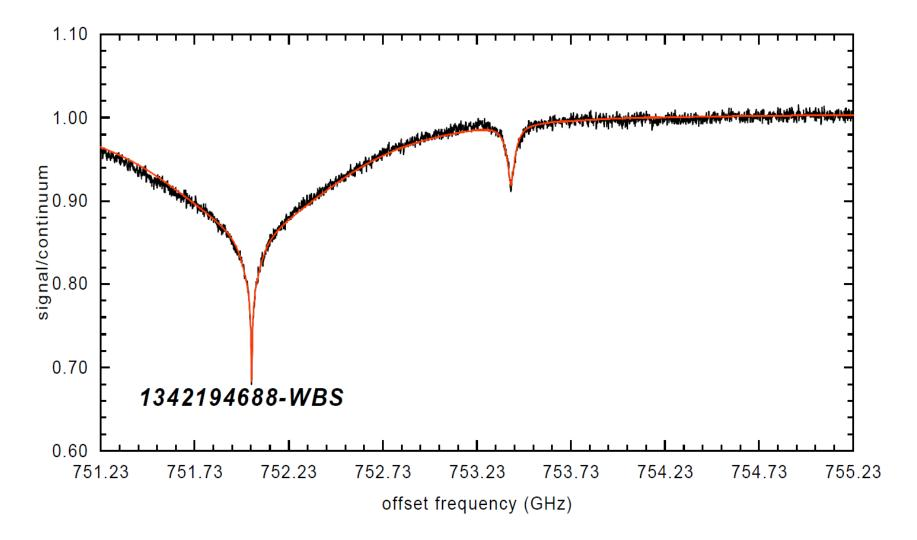
GREAT HCl and H_2O_2

- Decrease the lower limit of HCl and H₂O₂(HIFI 1 h observation time)
- Constrain photo(electro)chemical models by monitoring of the seasonal variation.
- GREAT sensitivity comparable with or better than the one of HIFI

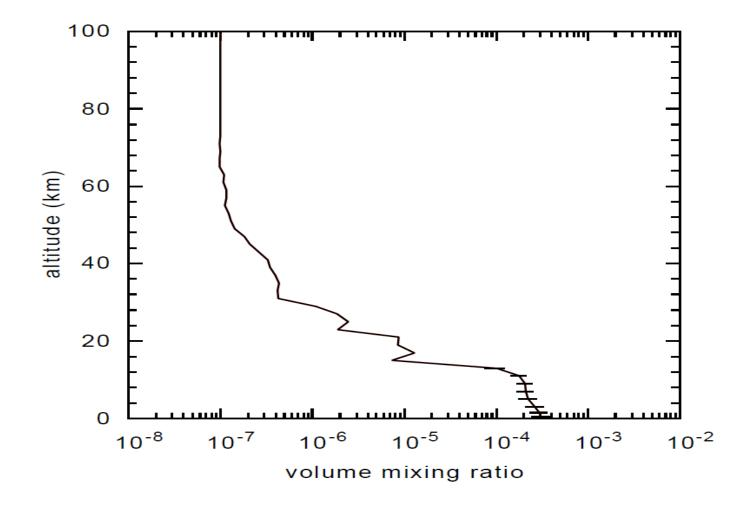
Water vapor

- Very important source gas for atmospheric chemistry
- Maximum column density around Northern summer (more water ice at North pole)
- Maximum vertical extension believed to happen during southern summer (higher solar flux, different meridional circulation, e.g. Hartogh et al, JGR 2005).
- No vertical profiles from satellites constraining the variable hygropause!
- Ls coverage of vertical profile very important for understanding a number of phenomena in the Martian atmosphere.

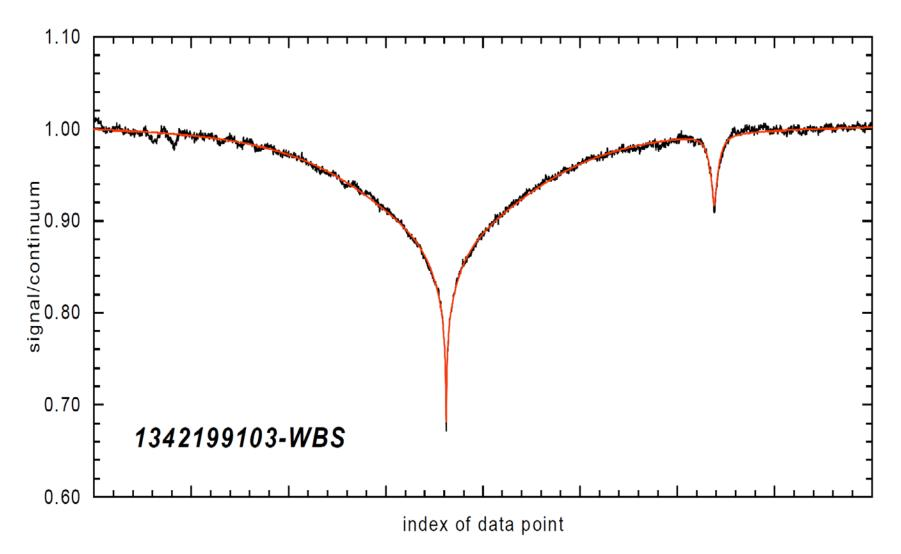
H_2O and HDO at $Ls=78^\circ$



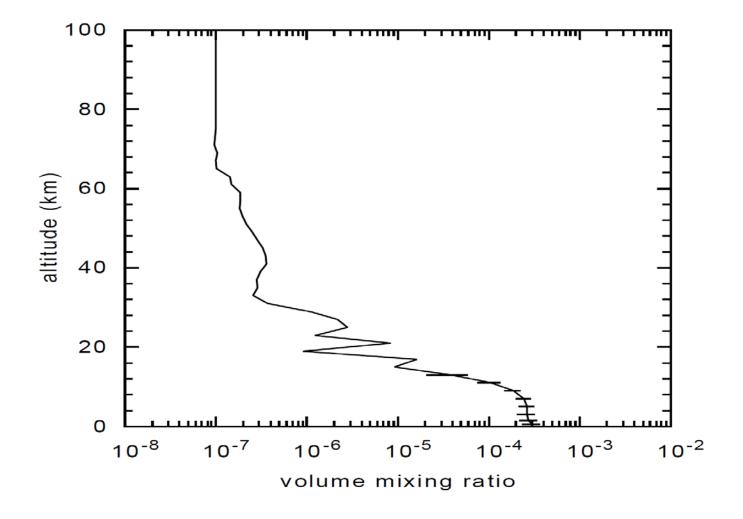
Vertical profile of water at $Ls=78^\circ$



$\rm H_2O$ and HDO at $Ls=110^\circ$



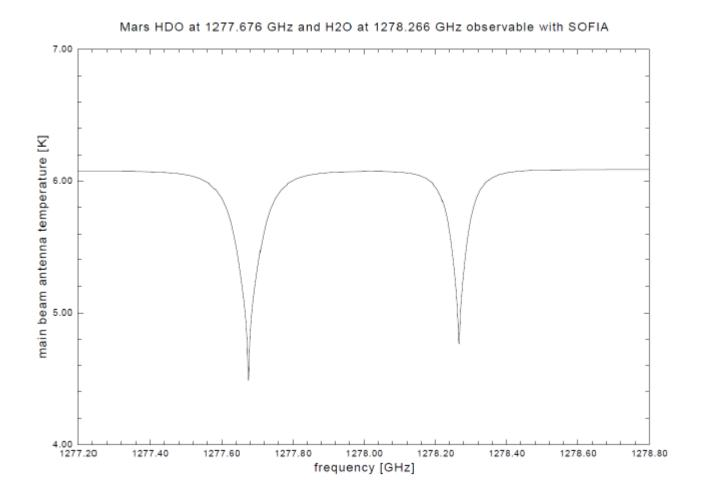
Vertical profile of water at $Ls = 110^{\circ}$



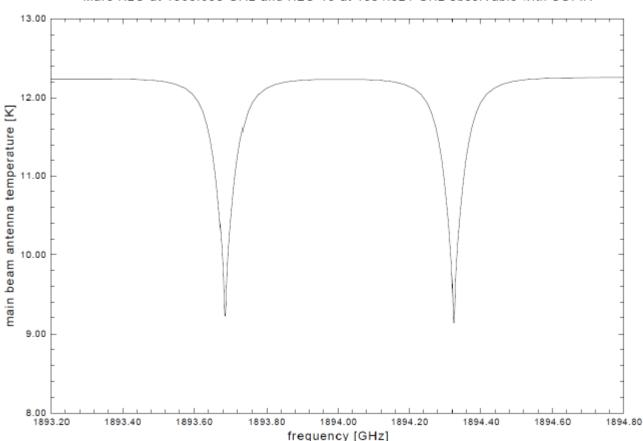
Proposed SOFIA Observations

- Vertical profiles of water during solar elongations not covered by Herschel: water cycle
- Vertical profiles during global dust storms
- Optically thin GREAT lines: isotopes (D, 17-O, 18-O) and their vertical, latitudinal and seasonal fractionation

Mars: proposed (GREAT L1) for September 2011



Mars: proposed (GREAT L2) for September 2011 with angular diameter of 5 deg. Today: amplitudes x 4, 8 April 2014 x 9, May 2016 x 13.



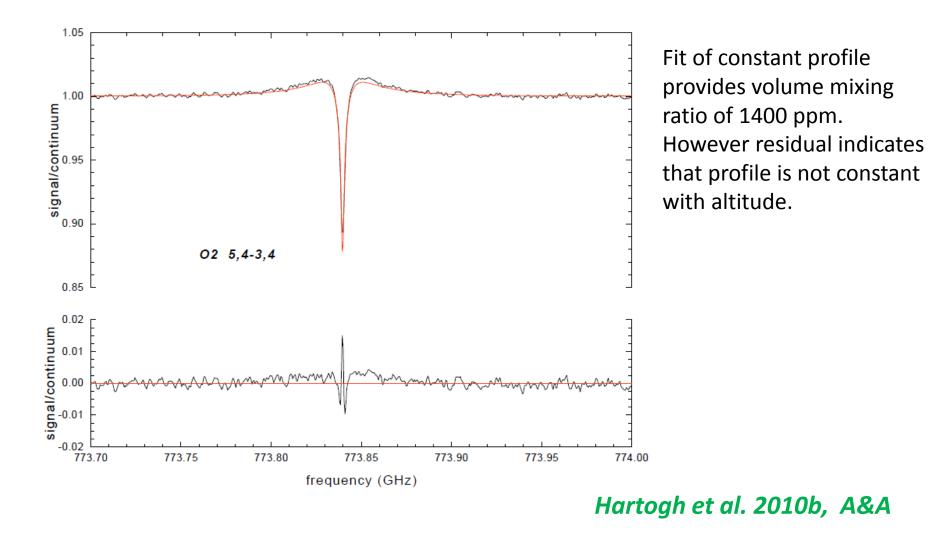
Mars H2O at 1893.686 GHz and H2O-18 at 1894.324 GHz observable with SOFIA

Molecular oxygen on Mars

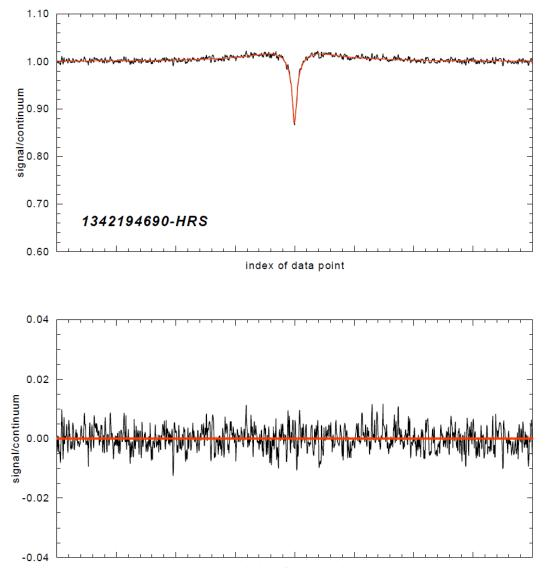
- First and last observation in visible range (oxygen A bands) in 1972!
- No observational constraint about the vertical profile!
- Believed to be uniformly mixed like on Earth
- Believed to be produced by photolysis of CO₂ and H₂O.
- If high enough on ground it can be used for rocket propulsion and astronaut supply.



First submm detection of O₂



Non-constant profile with vertical decay provides better fit

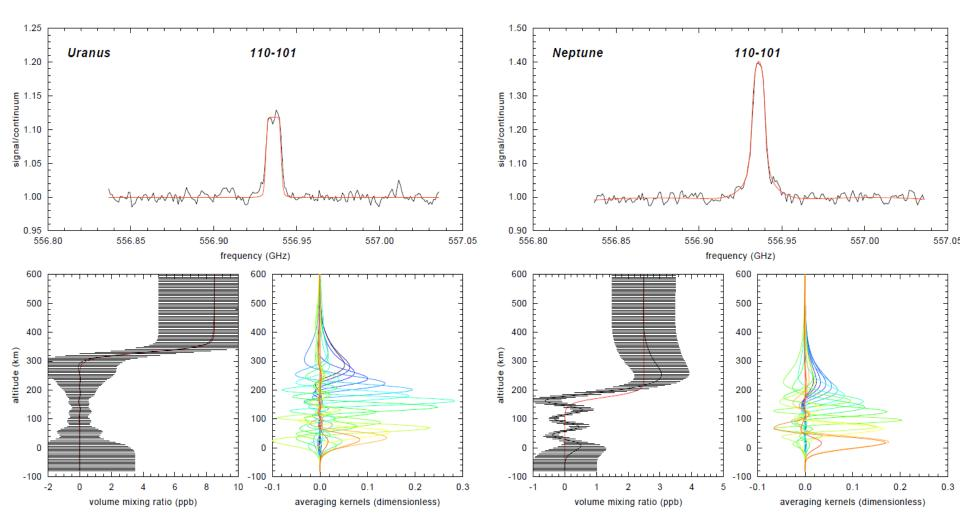


index of data point

O_2 with GREAT

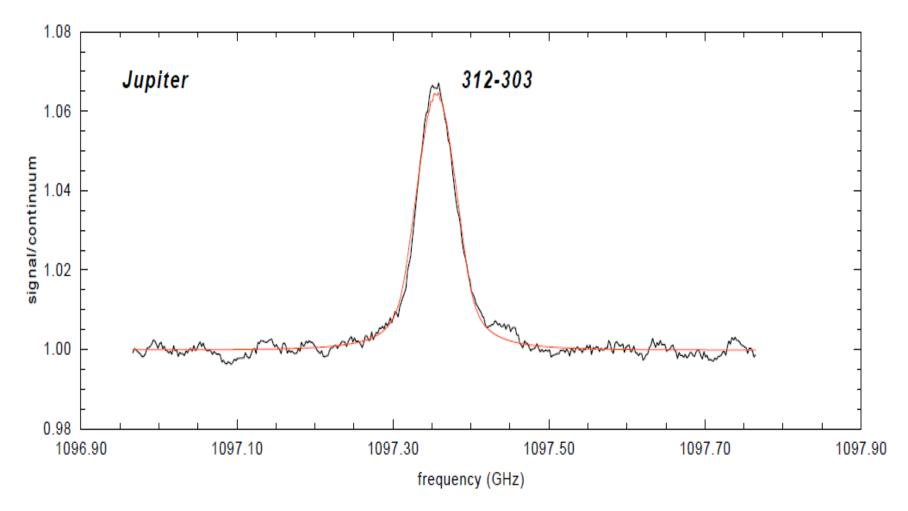
• Does not work!

Observation water and OEM retrieval Uranus and Neptune

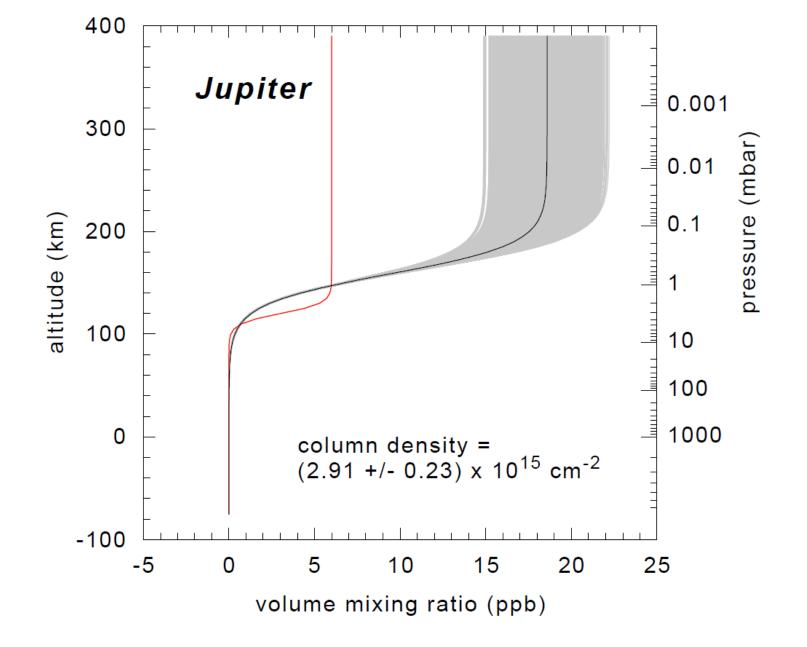


SOFIA Community Tele-Talk 9 April 2014


Jupiter water December 2010



SOFIA Community Tele-Talk 9 April 2014




SL9 impacts 1994 (VIS/IR) at 44 S



Credits: NASA-HST/ U. Hawaii

SOFIA Community Tele-Talk 9 April 2014

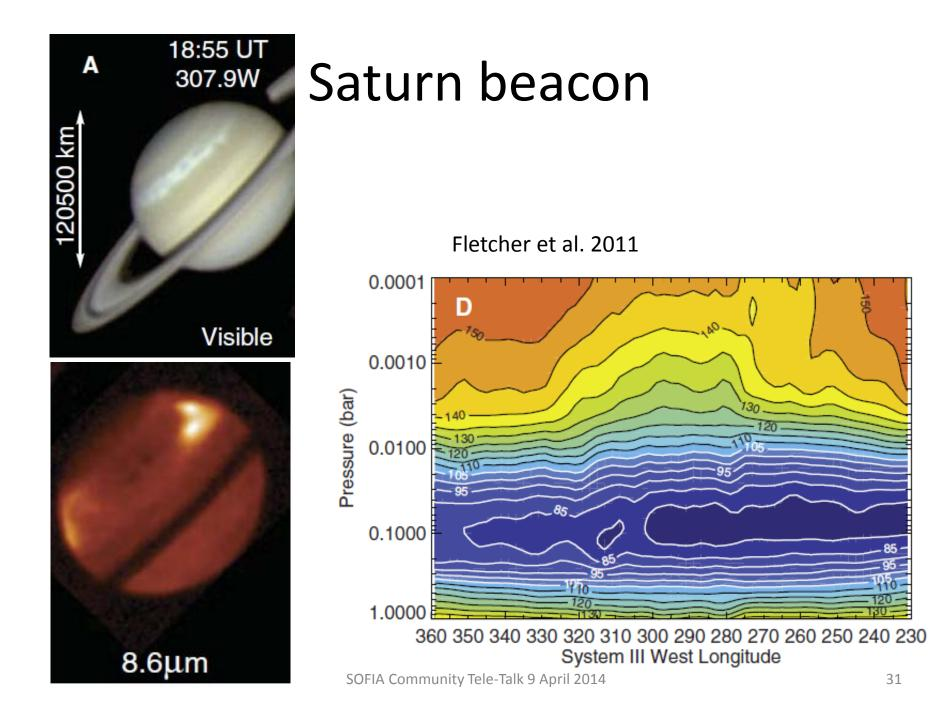
Water distribution observed by PACS



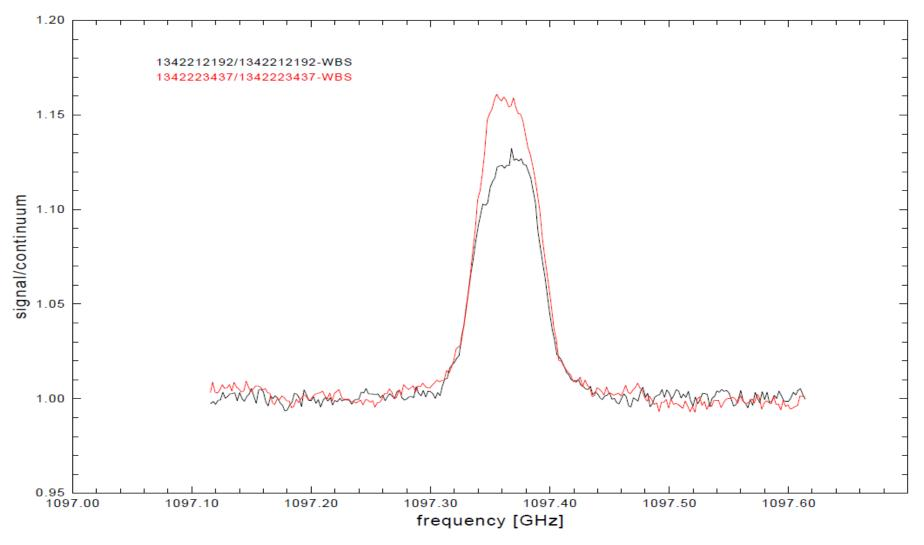
SL9 impact main source of stratospheric water in Jupiter

- No feature found indicating a satellite/ring source
- Vertical distribution does not fit IDP source
- Horizontal distribution of water favors SL9 impact, hemispheric asymmetry: Globally averaged column density 3x10¹⁵cm⁻² with 2-3 times more water in the south.

Cavalie et al., A&A 2013

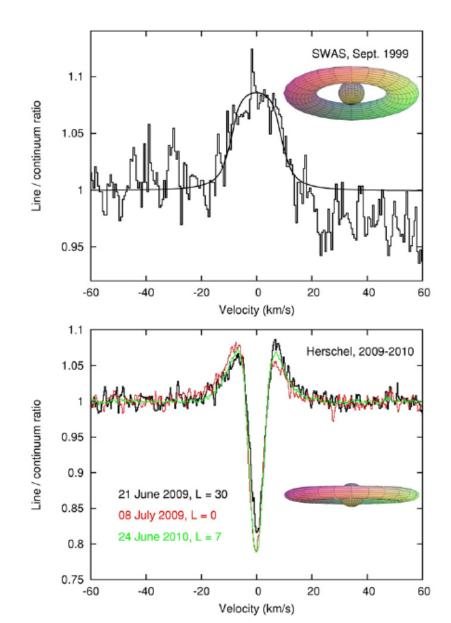


Saturn water December 2010/July 2011: Global increase by a factor of 3, local by 100!

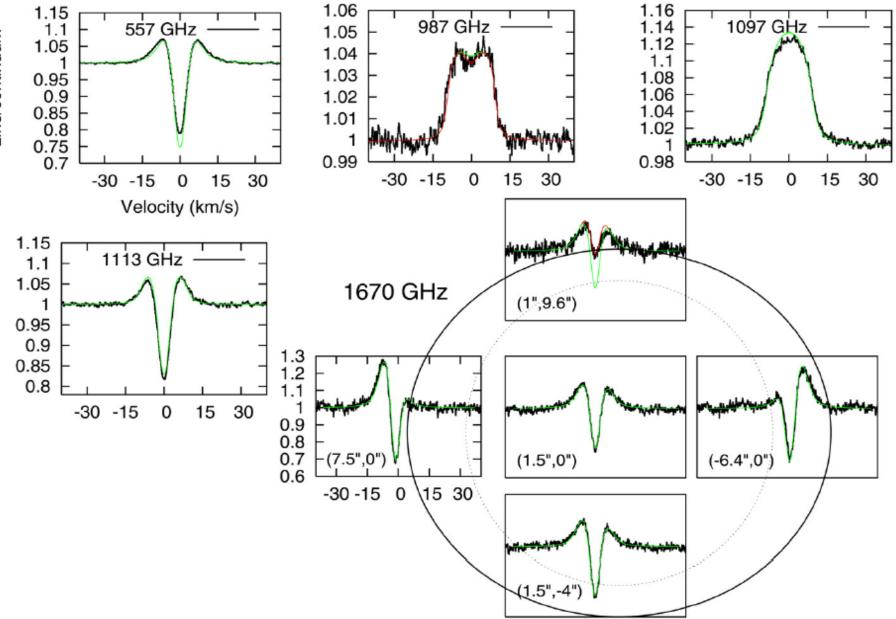


SOFIA Community Tele-Talk 9 April 2014

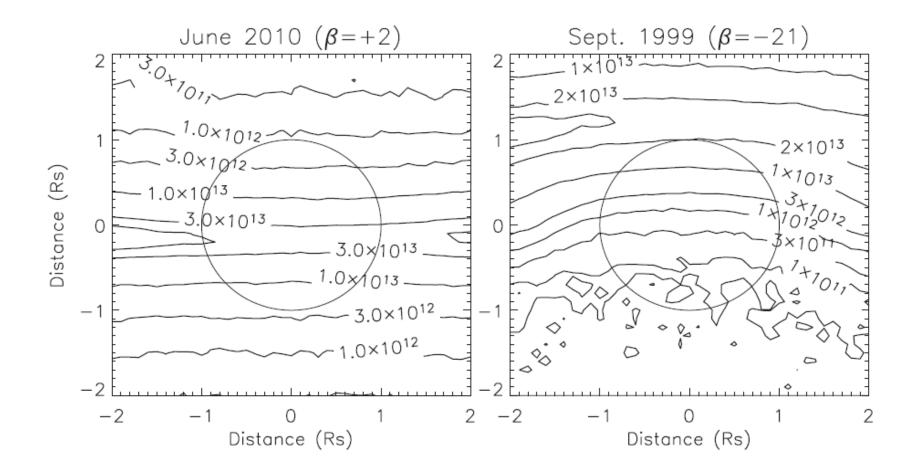
Unexpected detection at 557 GHz pointing to Saturn







Modeled water number densities in the torus



Conclusions Enceladus water torus

- Extension about 10 Saturn radii (R_s)
- Highest density around a distance of 4 R_s
- About 3 % of the water produced by Enceladus "rains" into the upper atmosphere of Saturn
- Enceladus is the source of stratospheric water in Saturn

Hartogh et al, A&A 2011a

Water in outer planets by SOFIA


 Although the opacity of some water lines are very high, it is not high enough for reasonable detections by GREAT (weaker lines). During the great storm on Saturn there was an increase of stratospheric water by up to 2 orders of magnitude in the area with highest Eliassen-Palm flux divergence. However the corresponding area was too small to be resolved by GREAT(~1 arcsec x 5 arcsec)

D/H in the solar system and origin of water on Earth/Planets

Hale-Bopp

Hartley 2

EPOXI-Mission 2010



SOFIA Community Tele-Talk 9 April 2014

Halley Ha

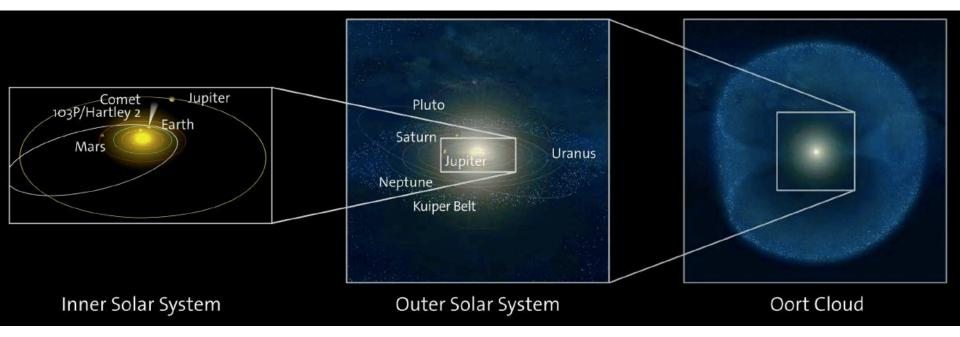
Halley

Giotto Mission 1986

Origin of water on Earth (1/2)

- Newton and Halley: comets delivered water to Earth
- Urey (*Nature 1957*): comets interacted with Earth (Tektites)
- Oro (*Nature 1961*): comets brought organics and water
- Wänke (*Phil. Trans. R. Soc. 1981*)/Drake (M&PS 40, 2005) Earth accreted wet: heterogeneous accretion/nebular gas adsorption
- Earth probably accreted dry (bulk isotopic composition of ECs) and volatiles were delivered later (e.g. Javoy, Earth Planet. Sci. Lett. 2010)
- Delsemme (*J. Chem. Phys. 1983*): comets from Jupiter zone delivered water for a 4 km deep global ocean, trans-Neptunian comets delivered another km.
- Balsiger (*JGR 1995*): In situ analysis of material from comet Halley shows that the composition of cometary water differs from the one on Earth (D/H). Later confirmed by remote sensing (spectra) of 5 other Oort cloud comets (OCCs). Average D/H of OCCs about 2 x VSMOW ~ 3 x 10⁻⁴.

Solar System: Comets

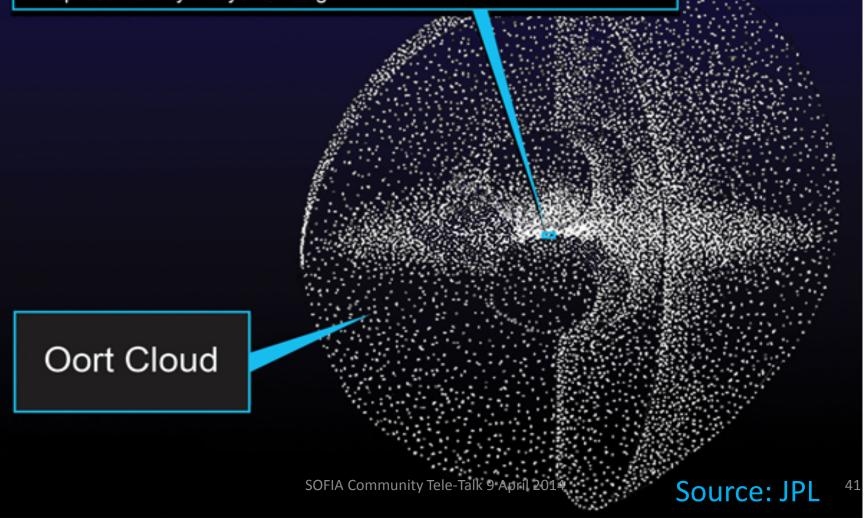


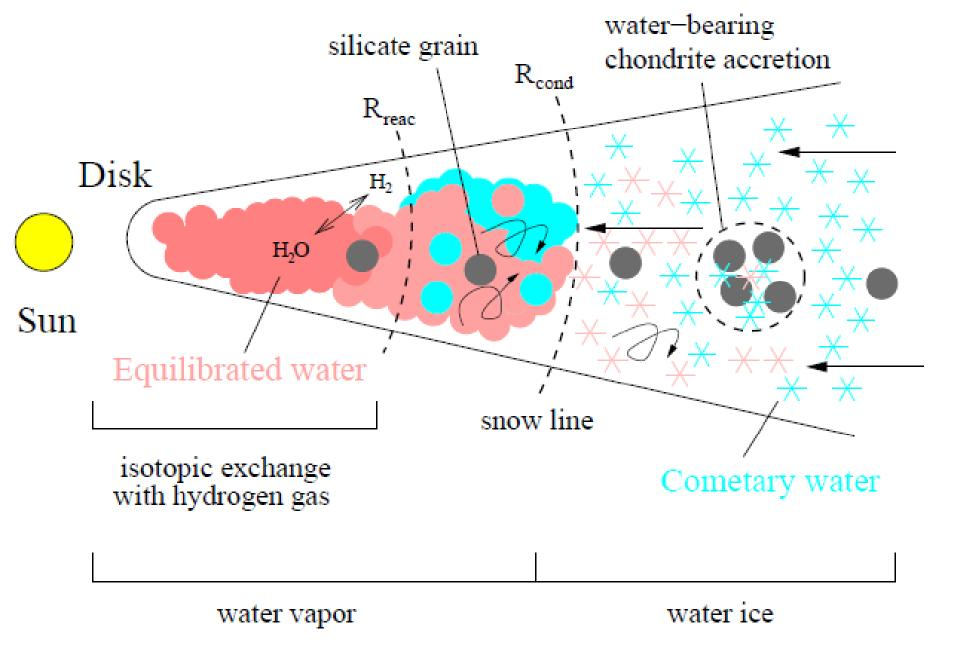
- Jupiter Family comets are thought to originate in the Kuiper Belt, or associated with the scattered disc, beyond the orbit of Neptune
- Long-period comets come from the Oort cloud (> 10000 UA), but formed in Jupiter-Neptune region (ejected by giant planets).
 Some confirmation by Enceladus D/H

Sent toward the Sun by gravitational perturbations from the outer planets (Kuiper Belt objects) or nearby stars/galactic tides (Oort Cloud objects)

The orange track represents a typical KBO orbit. Pluto's orbit is represented by the yellow ring.

Kuiper Belt

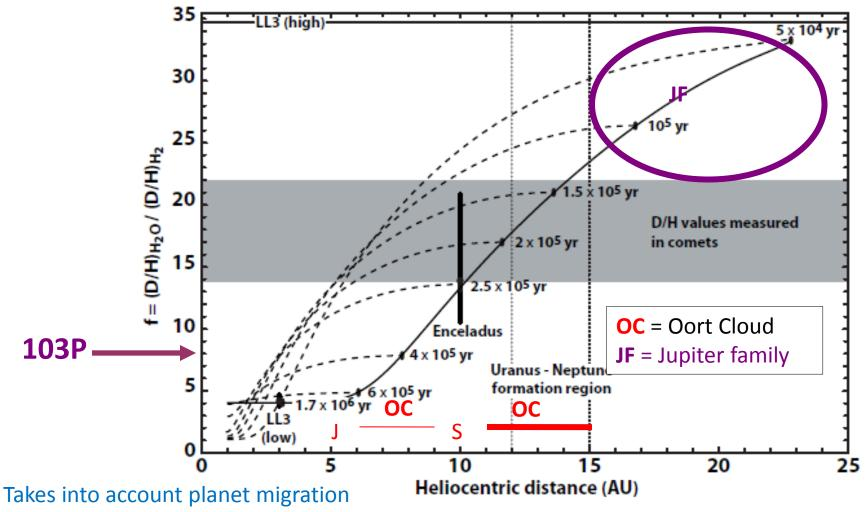




Jacquet et al. 2013

D/H model for the solar system

Kavelaars et al. (2011)



First detection of D/H in a JFC


 Herschel solar system Observations (HssO) key programme: observation of 103P/Hartley 2 with all instrument near perihelion in fall 2010

D/H in Oort cloud comets

- Average D/H detected in 6 Oort cloud comets is about 300 ppm, i.e. about twice as high as the Vienna Standard Mean Ocean Water (VSMOW) value.
- Conclusion: only a small fraction of water (maximum 10 %) can originate from comets. Most likely most of the water delivered by carbonaceous chondrites (originating in the outer asteroid belt), since D/H fits better.

103P/Hartley 2





(Credit: NASA-EPOXI)

(Credit: ESA-HUK)

1P/Halley

perihelion: 1.05 AU, aphelion: 5.87 AU, OP: 6.46 y, P_{rot}: 18 h. 17 Nov 2010: d- Herschel: 0.212 AU, d- sun: 1.095 AU

SOFIA Community Tele-Talk 9 April 2014

First detection of D/H in a JFC

 Herschel solar system Observations (HssO) key programme: observation of 103P/Hartley 2 with all instrument near perihelion in fall 2010

 Spectroscopic observations of water isotopes with the very high resolution (4x10⁶) "Heterodyne Instrument for the Far Infrared", HIFI on 17 November 2010

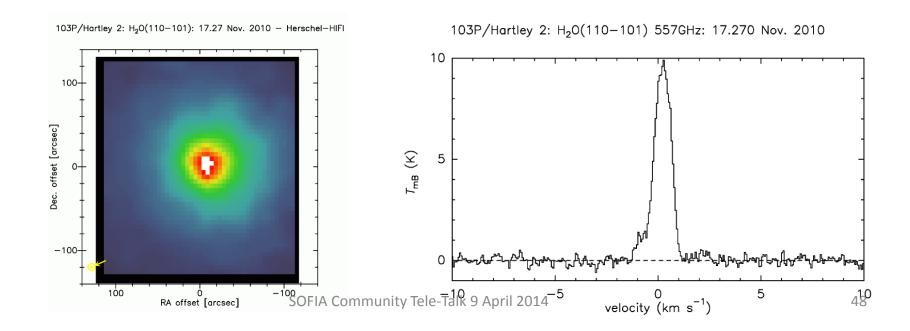
Variability of 103P: interleaved observations

Date: 17.28 – 17.64 November 2010

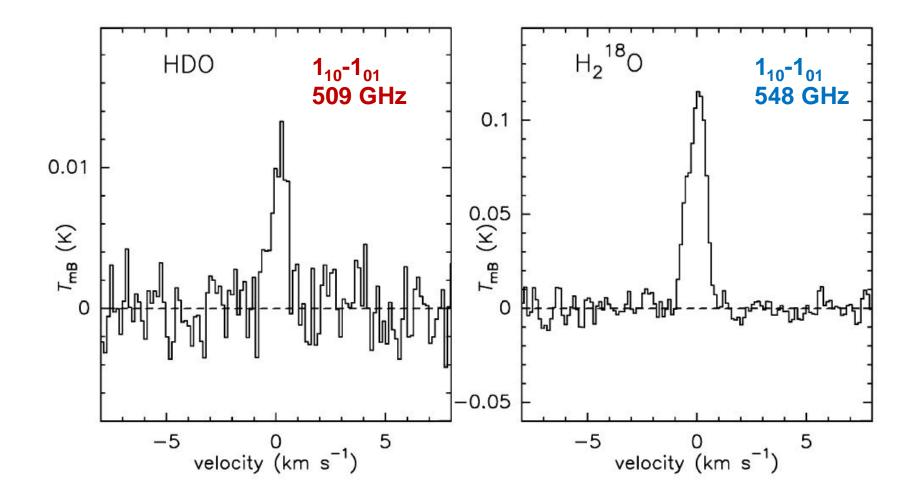
11 observations of H_2O (557 GHz) + $H_2^{18}O$ (548 GHz) with 10 of HDO (509 GHz) and five maps of H_2O : total 66 + 320 + 80min (~8h)

Same receiver, same HIFI band \rightarrow similar field of view (~39'', 6500 km)

Observed variation: smooth decrease by $\sim 20\%$ of Q_{H2O} during the observation



Observed spectra:



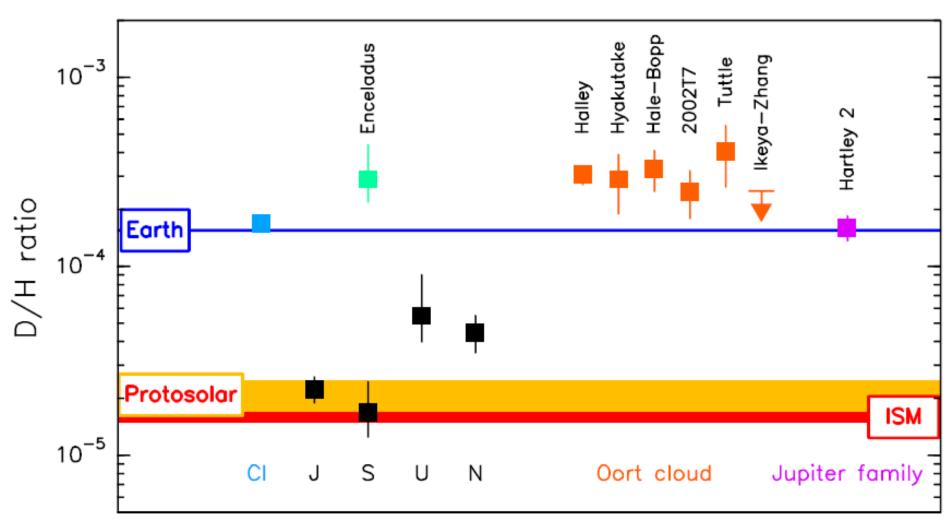
SOFIA Community Tele-Talk 9 April 2014

S/N = 60

Analysis of the observations

- Excitation model : collisions with H₂O, electrons and infrared pumping, gas temperature determined by other observation (e.g. methanol lines at IRAM/CSO/SMT)
- \rightarrow the HDO/H₂¹⁸O production rate ratio is not very sensitive to the model parameters (similar transition: J = 1₁₀-1₀₁)
- Hypothesis : ¹⁶O/¹⁸O = 500 (+/- 10%) (VSMOW) (520±30 in 4 comets with Odin)

$$\Rightarrow$$
 D/H = (1.61 ± 0.24) x 10⁻⁴

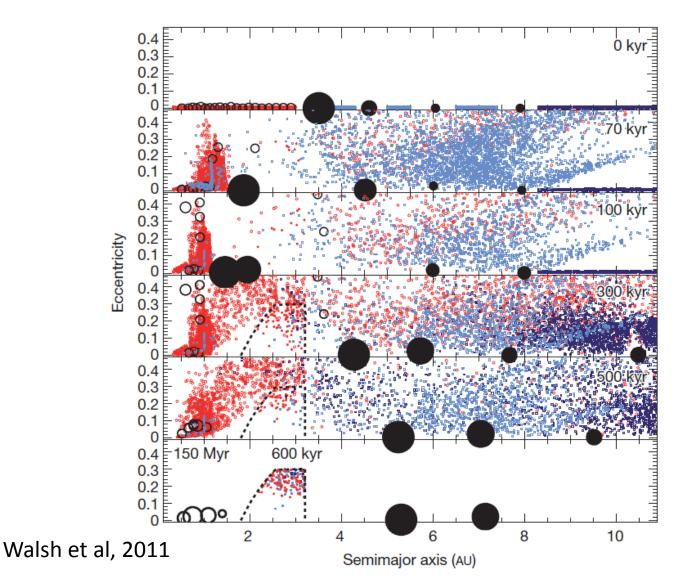


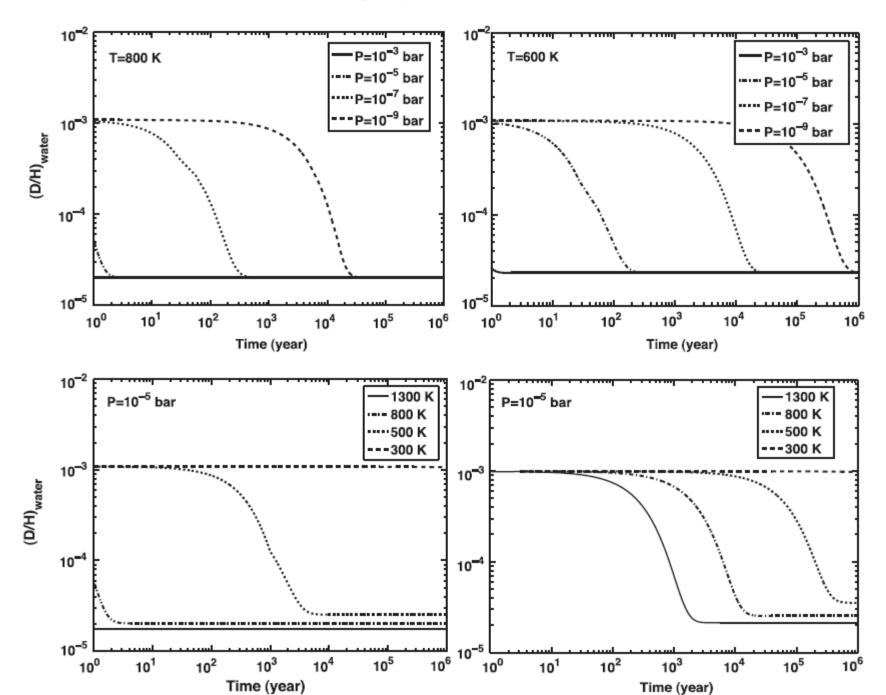
Hartogh et al. Nature (2011)

What could be wrong?

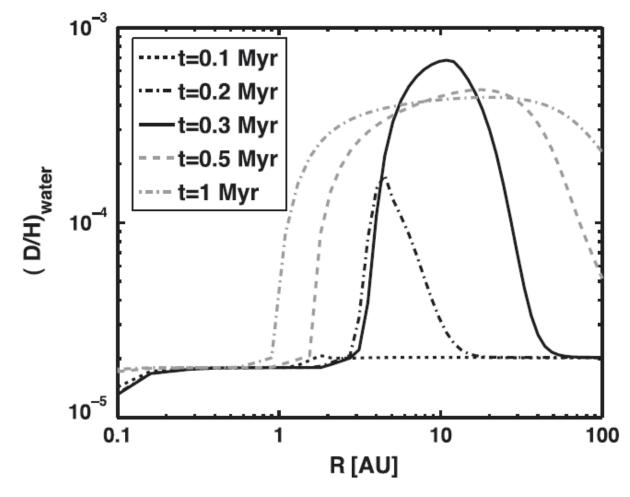
- Model of D/H fractionation with heliocentric distance?
- 103P may not come from the Kuiper belt. Is it a Trojan (Horner et al. 2007) originating near Jupiter?
- Perhaps OCCs did not form in the vicinity of the giant planets and/or do not represent the solar system at all (Levison et al, 2010)
- In the early phase of the solar system formation material was mixed over large distances (Walsh, 2011).
- Models of the dynamical evolution of the solar system?

Grand Tack: material mix from ~ 1 to > 13 AU => Ctype asteroids and comets form in the same regions





D/H_{water} during and after infall



Le Yang 2013:

- Equilibrated water transported to outer solar system while there was still infall of material in the disk formation phase. This explains the low D/H measured in 103P/Hartley 2
- Crystalline silicate found in Oort cloud comets for similar reasons (formed in inner solar system)
- Correlation between low D/H and crystalline silicates in comets expected

Summary D/H Hartley 2

- Ocean like water found for the first time in a comet
- Finding does not fit present models on origin of cometary material and/or isotopic fractionation with heliocentric distance.
- Paradigma of maximum 10 % cometary water in hydrosphere based on composition arguments disproved.

What can SOFIA contribute

 SOFIA may detect weak water lines, H₂¹⁸O and HDO, provided the production rate is high enough (~ > 10E29/s) and the distance of the comet is small < 1 AU. Other isotopic measurements are also possible however most of them can be done from ground, too.

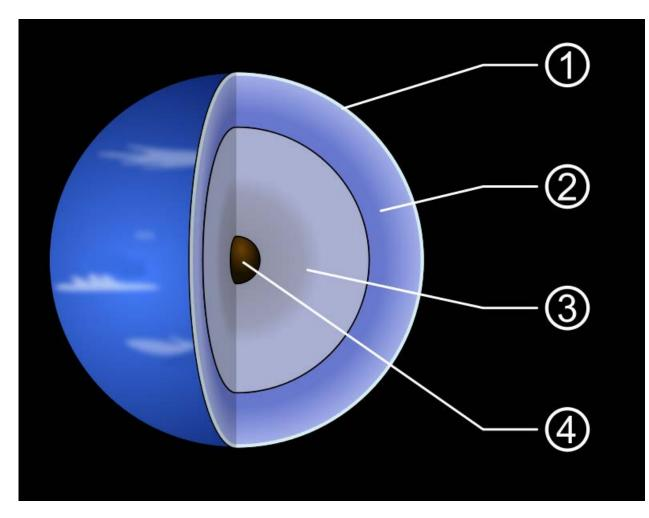
Other recent discoveries

- Water (or not) in main belt comets (de Val-Borro et al. 2012)
- Europa water plumes (with Hubble), Roth et al. 2014
- Ceres active regions (water emissions) with HIFI, Küppers et al, 2014
- Ganymede and Callisto asymmetric water atmospheres with HIFI, Hartogh et al, 2014 in preparation
- SOFIA is not sensitive enough

D/H in Uranus and Neptune

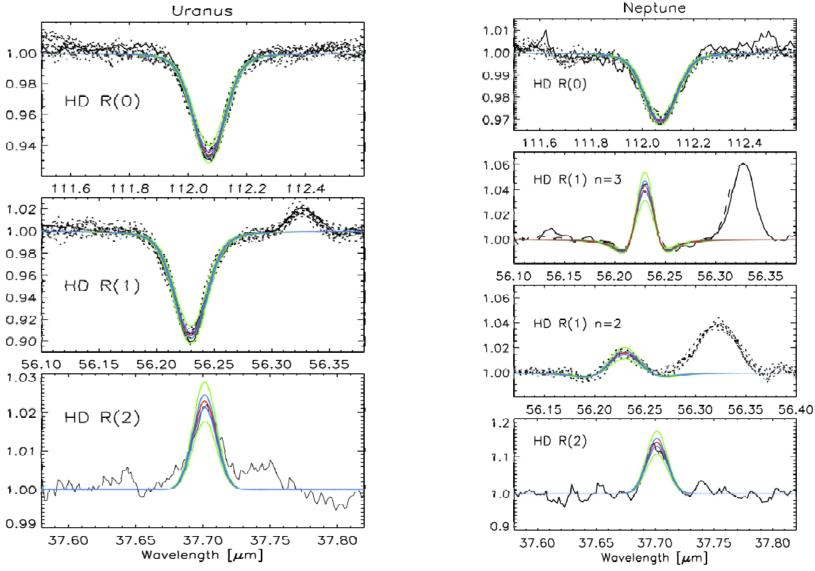
- D/H in Jupiter and Saturn protosolar, i.e. main component is hydrogen
- D/H Uranus and Neptune substantially higher => equilibrated water/hydrogen and possibly organic molecules (highly D-enriched in interstellar medium): "Ice giants"
- D/H in hydrogen may be used to constrain the Denrichment of ices or the amount of ices for a given D/H.

The internal structure of the ice giants



 Upper atmosphere, top clouds
Atmosphere consisting of hydrogen, helium and methane gas
Mantle consisting of water, ammonia and methane ices
Core consisting of rock (silicates and nickel-iron)

PACS/ISO HD-spectra of Uranus and Neptune



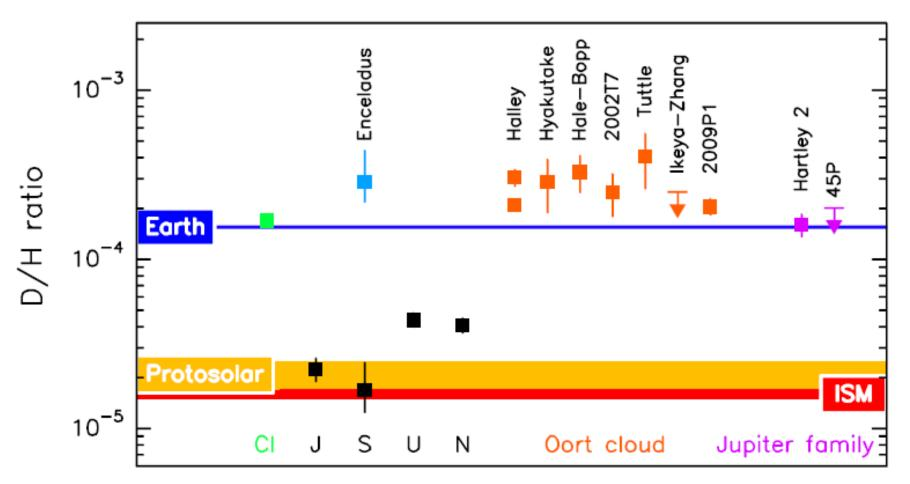
SOFIA Community Tele-Talk 9 April 2014

Ice Giants may be Rocky Giants

- PACS values show the same D/H for both planets (from HD observations)
- PACS values smaller than ISO values:
 - Neptune: 41±4 ppm (65 ppm)
 - Uranus: 44±4 ppm (55 ppm)
- Formation models (e.g. Podolak, 1995) predict 70-100 % ice and rather small amounts of rocky (SiO₂) material. Based on these models the very low (64 ppm) D/H of ices are derived.
- Assuming cometary (150-300 ppm) isotopic ratios (lower values were never detected in the solar system) we get an ice mass fraction of only 14-32 %, meaning that the planets masses are rock-dominated.

Lellouch et al, 2010, A&A; Feuchtgruber et al., A&A 2013

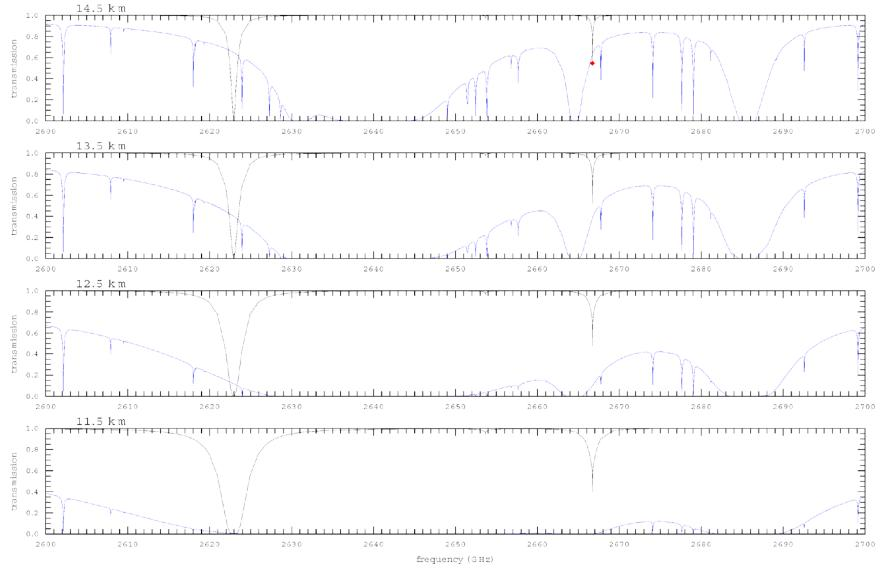
Including 45 P and U/N updated



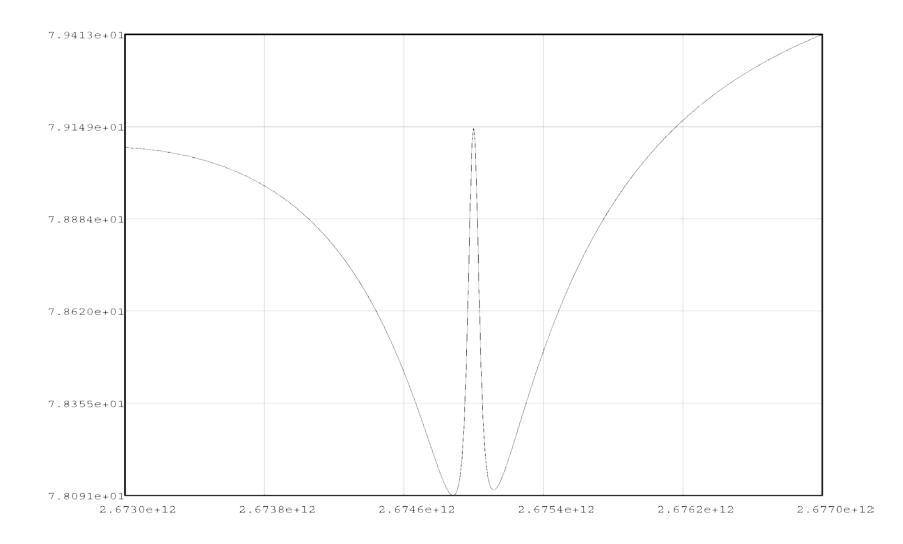
Science cases for SOFIA outer planets

- Very few HD observations available (ISO LWS/Herschel PACS).
- Results between ISO and Herschel not compatible for ICE giants, data analysis for Saturn and Jupiter still on-going, because very difficult (both planets too bright for PACS)
- Lower D/H in Saturn compared to Jupiter incompatible to all models and not understood.
- GREAT HD observations extremely important

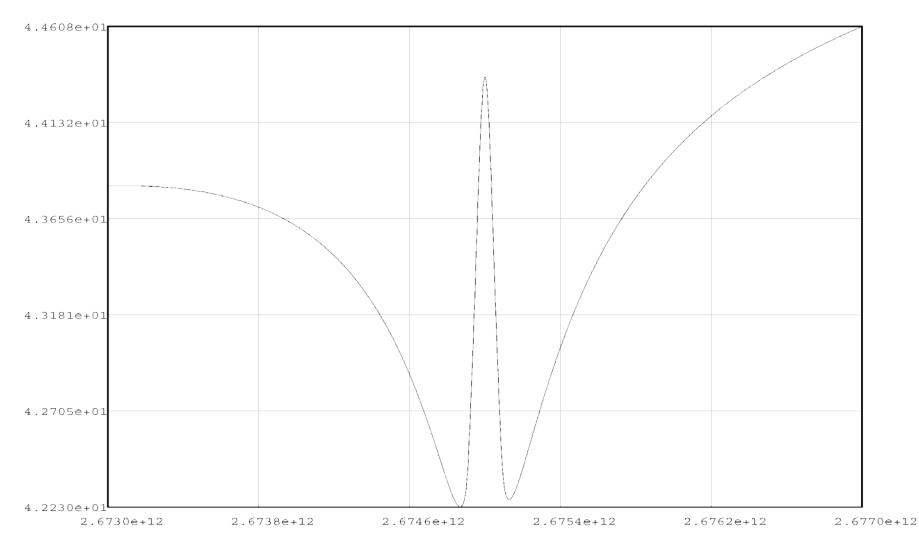
Atmospheric Transmission near 2675 GHz (HD)



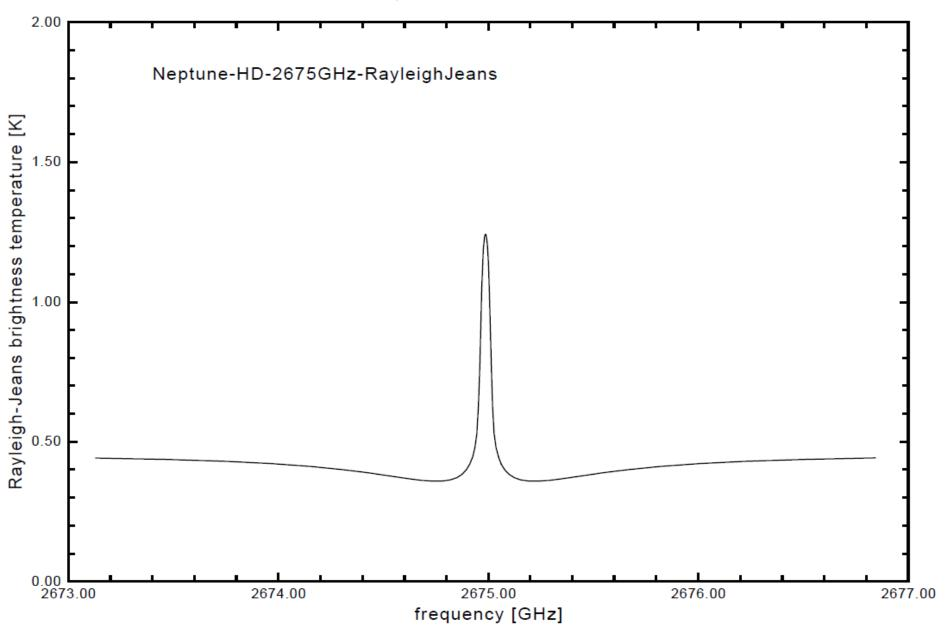
HD spectrum of Jupiter



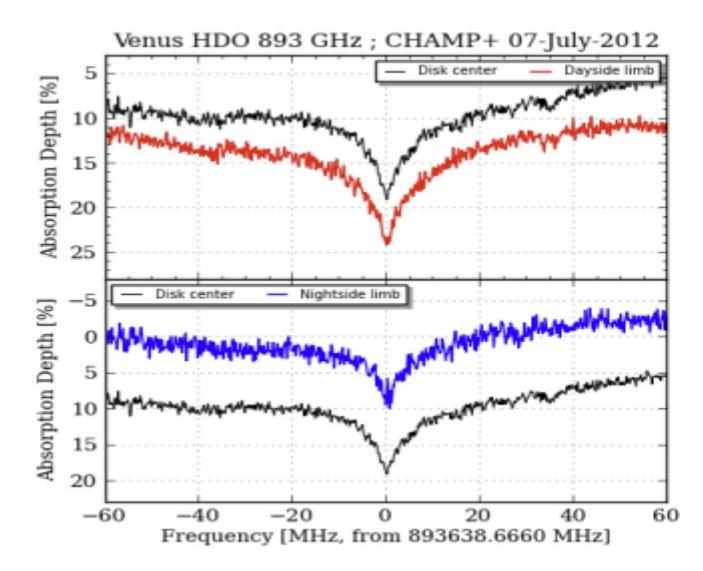
HD spectrum of Saturn



Neptune: HD at 2675 GHz



APEX: first detection of the 893 GHz line in Venus



70

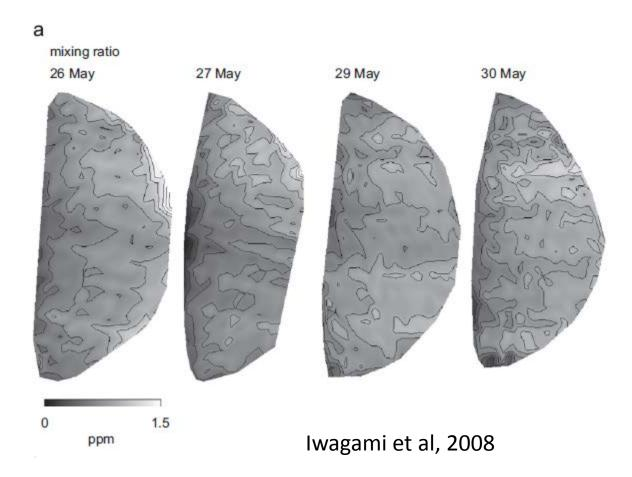
Venus HCl

• Source and sink for chlorine

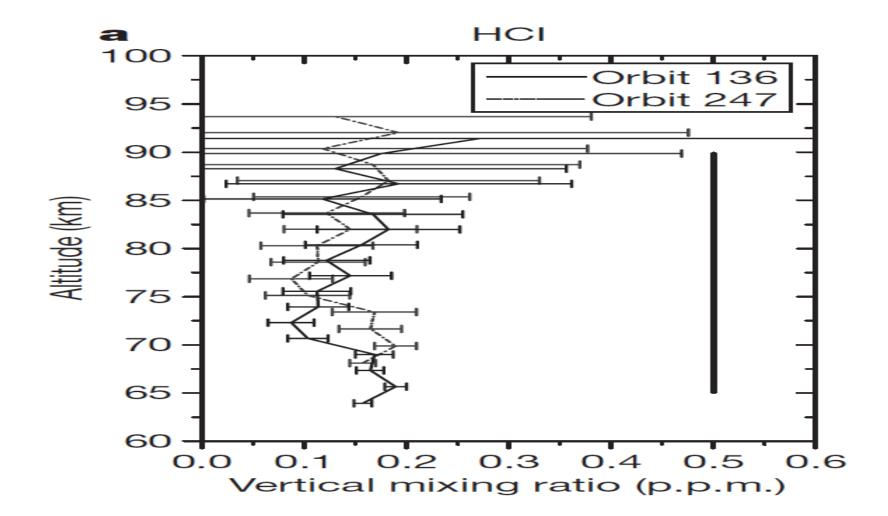
 Chlorine is believed to play an important role in photochemical reactions stabilizing the CO₂ atmosphere of Venus.

• Detected values thus far highly uncertain

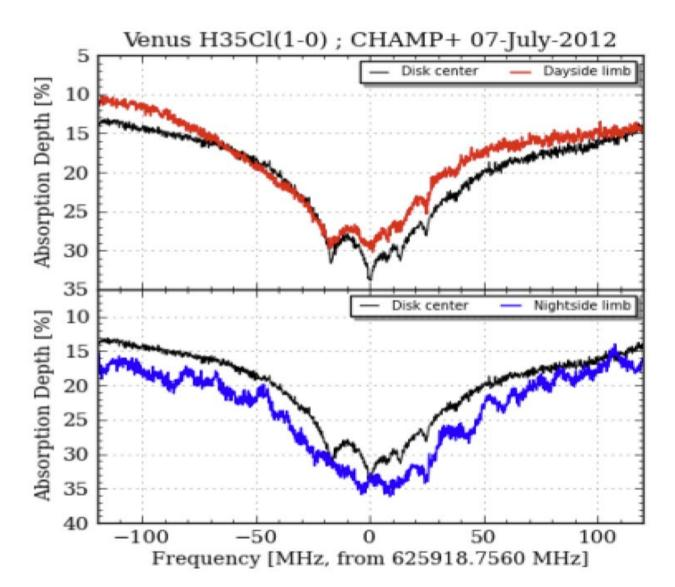
Models assume for the bulk HCI: 1 ppm. Disk average HCl 0.4 ppm from Iwagami NIR observations



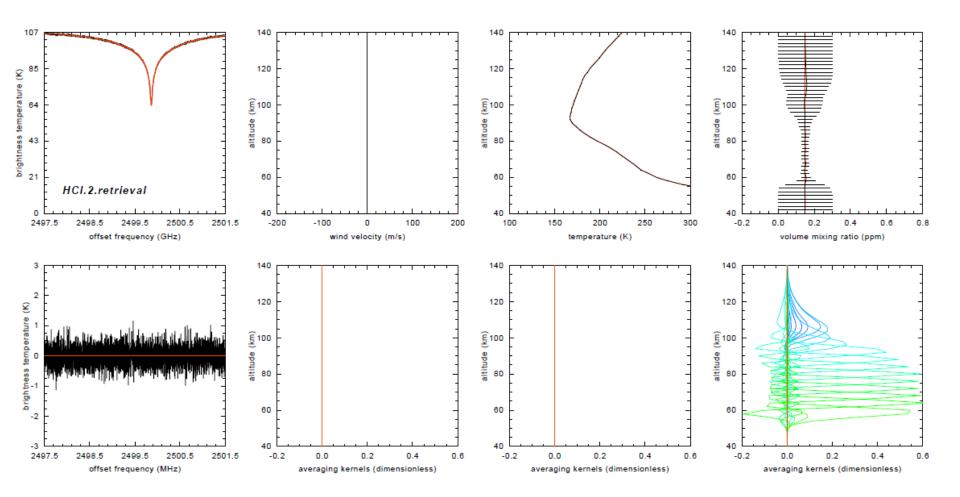
Berteaux et al., 2007 (SOIR, Nature): 0.15 ppm



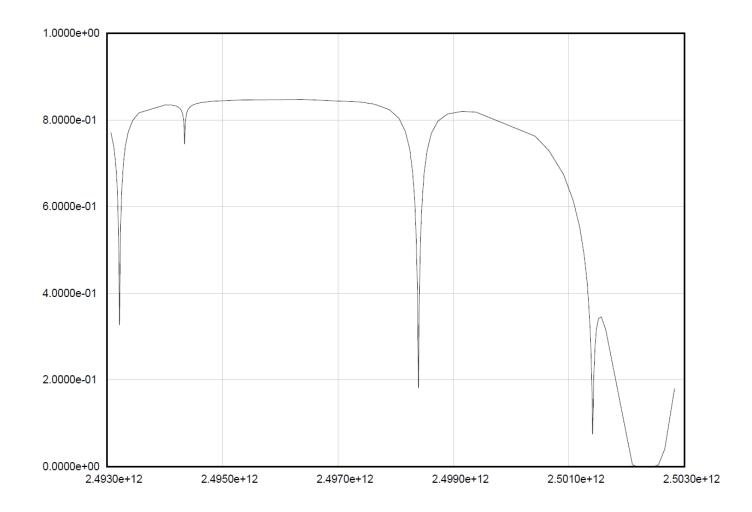
HCl with APEX: 0.5 ppm from 60-80 km



HCl retrieval M



Transmission M



Summary

- After Herschel a number of very exciting and important solar system observations are to be done by SOFIA.
- None of them have been performed thus far due to several problems, e.g. efficiency of observations, availability of bands, time reserved for solar system, observing conditions, door mechanism problems!
- Cross fingers for the future!