SOFIA Instrument Roadmap Workshop #1 Summary

> Jim Jackson USRA/SOFIA

28 July 2020





## Worskhop #1 Summary

- Summary of SOFIA Science Cases Presented in Workshop 1 https://www.sofia.usra.edu/science/instruments/instrumentdevelopment/workshop-building-2020-2025-instrument-roadmap
- Necessary Capability to Execute Key Science
- Gaps in SOFIA's Instrumental Capabilities
- Next Steps

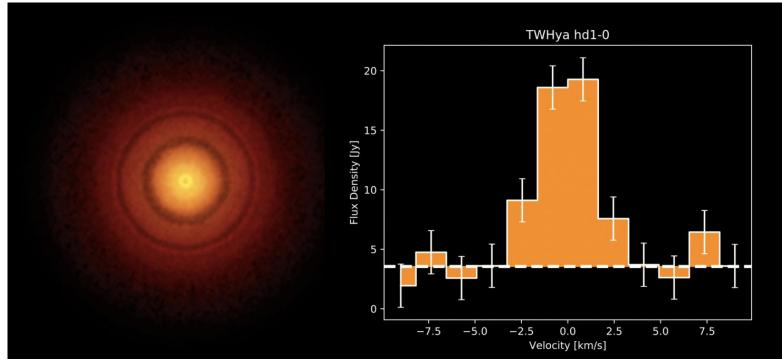




### **Disk Masses**

Mass determinations of protoplanetary disks from CO and dust continuum disagree by factors of >10

The HD 1-0 line at 112  $\mu m$  is a more direct tracer of disk mass and is accessible to SOFIA



The ALMA dust continuum image of TW Hya is shown on the left (Andrews et al. 2016), while a simulated HIRMES high-resolution spectrum of the HD 1-0 ground-state line at 112 µm is shown on the right.

Source: www.hirmes.org/science



SOFIA Instrument Roadmap Workshop #2

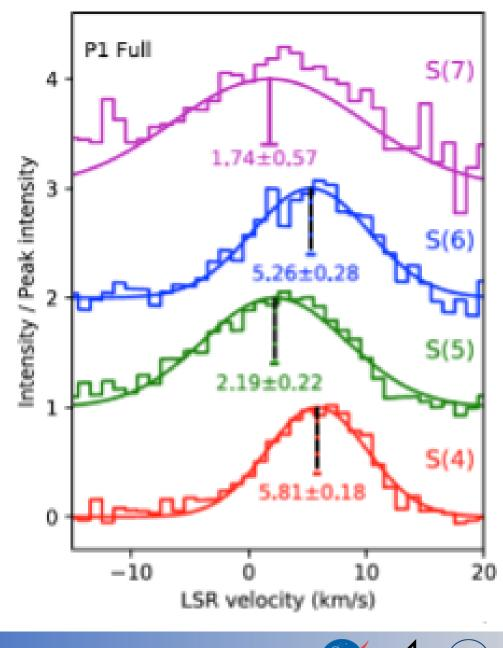




# **ISM Diagnostics**

- A number of important diagnostic spectral lines are found only in the midand far-IR,
  - H<sub>2</sub> ortho and para rotational lines
  - Simple hydride molecules (HD, SH, HeH<sup>+</sup>, etc.)
  - FIR fines structure lines ([C II], [O I], [O III], [Si II], etc.)

SOFIA finds a velocity difference between ortho- and paramolecular hydrogen lines, as predicted for a slow shock. Neufeld et al. 2019

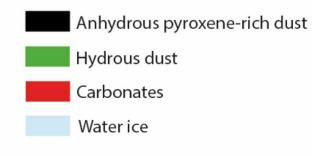




#### Solid Bodies, Ices and Minerals

Broad solid-state ice and mineral features appear in the mid- and far-IR

<sup>1</sup> (1) Grees (00%) + Enstattle (40%) (12%) + Magn. (12%) + Dol (8%) (12%) + Cold (8%) (12\%) + Cold (8%) (12\%) + Cold (8%) (12\%) + Cold (8





0.8

10

15

20

Wavelength (micron)

25

#### SOFIA Instrument Roadmap Workshop #2

35

Vernazza et al. 2017

30

Ceres

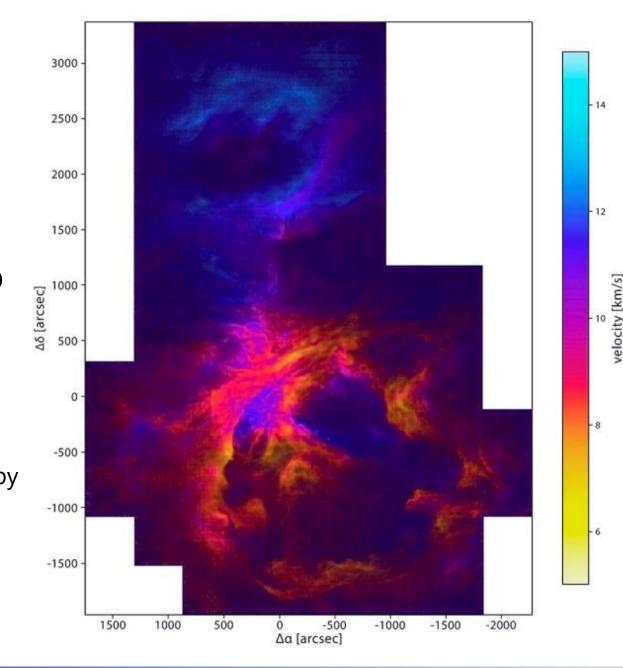
D~940 km



# Star Formation

- A number of important **diagnostic spectral lines** of photodissociation regions are found in the far-IR,
  - FIR fines structure lines ([C II], [O I], [O II], [O II], [Si II], etc.)
  - High-J CO lines
  - For large maps, SOFIA outperforms Herschel by large factors

SOFIA [CII] image of a square-degree in Orion, color-coded by the velocity centroid of each of the >2 million line profiles [Pabst et al. 2019]. This new view of Orion reveals a rich structure, including two large expanding bubbles, filaments, colliding flows, and a completely distinct view of the molecular gas distribution compared to that previously observed in CO.





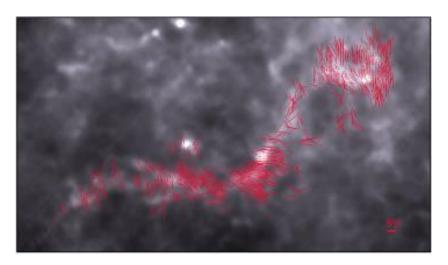
## Magnetic Fields in Dusty Regions

HAWC+ far-IR polarimetry offers a direct probe of magnetic field at the peak wavelength of the thermal emission.

Top magnetic field (striations) in the starburst galaxy M82 (Jones et al. 2019)

Bottom magnetic field vectors in the Infrared Dark Cloud "the Snake (Stephens et al., 2020)






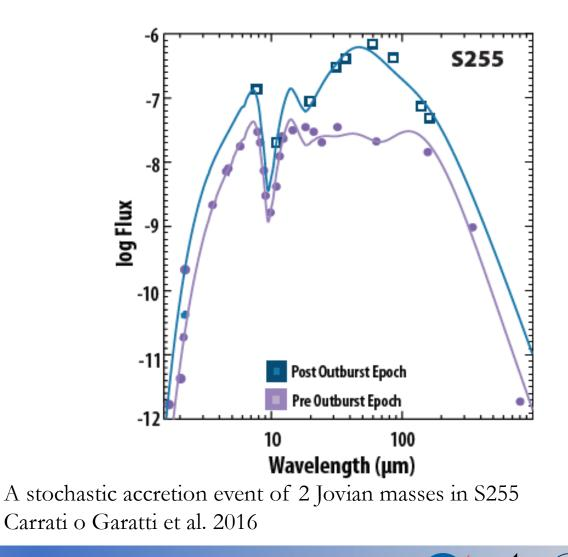




### Stars, Novae, and Supernovae

SOFIA can provide crucial **mid- and far-IR monitoring** data to track luminosity evolution in time-variable sources.





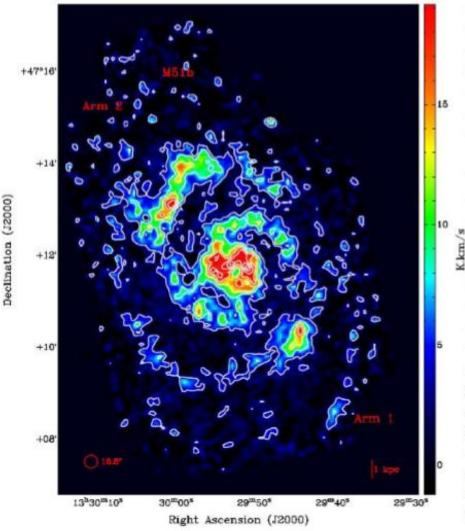


SOFIA Instrument Roadmap Workshop #2

#### Galaxies

Mid-IR and far-IR mediumand high-resolution spectroscopic imaging of important coolants of ISM ([C II], [O I], [O III], [Si II], etc.)

#### SOFIA upGREAT [CII] M51 map



Pineda et al. 2018, Pineda et al. 2020 submitted

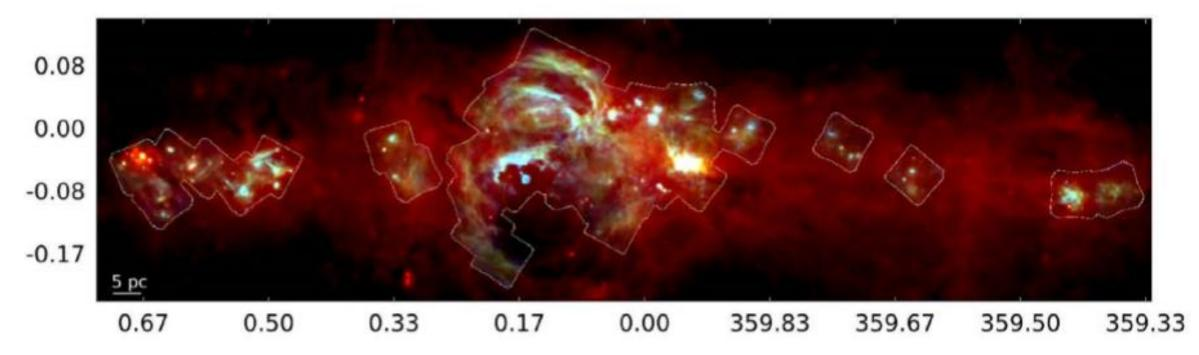


8



#### **Galactic Center**

SOFIA can probe the nearest galactic nucleus at excellent spatial resolution with all of its instruments.



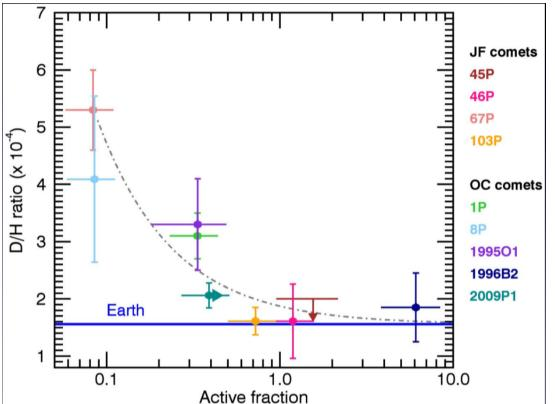
Galctic Center Legacy Project: 8  $\mu$ m 25  $\mu$ m 37  $\mu$ m Hankins et al. 2020

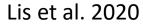


SOFIA Instrument Roadmap Workshop #2

#### Solar System Gas Atmospheres and Comets

SOFIA probes planetary atmospheres and outgassing of comets, especially **mid-IR water lines**, **hyrdrides**, **and D-bearing lines** that are difficult or impossible to do from the ground (HDO,  $H_2O$ ,  $H_2^{18}O...$ )









## Workshop 1 Themes

#### Science Case

#### Disk Masses ISM/disk diagnostics Disk/Solar System Ices + solids Star Formation/ISM Galaxies/Star Formation B-field Stars/Novae/Supernovae Galaxies ISM Galactic Center Solar System/Comets gas

#### **Capability**

HD line at 112 μm High-res MIR/FIR spectroscopy (hydrides, Si II, H<sub>2</sub>O) Med-res MIR spectroscopy (ice features) High-res FIR spectral imaging (C II, O I, O III...) MIR and FIR polarimetry Monitoring/Photometry/Imaging Med-res spectroscopy (C II, O I, O III...) Imaging, spectroscopy, polarimetry Med-res and High-res spectroscopy, imaging





## **Identified Gaps**

- 30 to 120 μm medium- to high-resolution spectroscopy/imaging
- Mapping speed for existing instruments
- Wavelength coverage for existing instruments
- Sensitivity at some key wavelengths
- Line Polarimetry





# Synergies

- SOFIA's access to the mid-IR and far-IR sky can support science at other wavelengths
- JWST and ALMA at neighboring wavelengths
- Other observatories with large FOV and mapping capability:
  - Green Bank (Joint Call Cycle 9)
  - SMA
  - JCMT
  - ALMA 7m
  - APEX





# Where do we go from here?

SMO will evaluate the contributions and from the workshops to assess the best science SOFIA can do, to identify gaps in instrumental capabilities, and to gather feedback from the community on SOFIA's future role in astrophysics.

Based on this community input and external Red Team review, SMO will develop an instrument roadmap document and submit to NASA.

We want your help...please provide us advice and give us your feedback! Googledoc, SOFIA website, jjackson@sofia.usra.edu



